AKUA

SLM 3G4C-3.5 Device Sealing


February 23, 2018






Set device outside with clear sky view








Open top sliding panel







Flip power switch to "ON"











Wait for device to obtain signal – LED Display Green







Close top panel






Insert bolt cable







Insert Customs H-Bolt





Insert Security Seal







Loop bolt cable onto container – Pull through







Final Example





